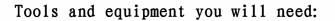
Model Name: DORNBIRN Model No: KF.16DN.0204



Before you begin:

- Please take note of different standards and regulations that are dictated by your local plumbing codes. This product is certified in accordance with North American building codes.
- We insist that you use services of a professional plumber with experience in the installation of similar fixtures.
- Ensure that the piping system is well secured to prevent rattling, vibration and banging noises caused by a water hammer. We also recommend that you use water hammer arrestors.
- Remove the cartridge, Purge the water supply system for around 30 seconds, and then carefully reinstall the cartridge.





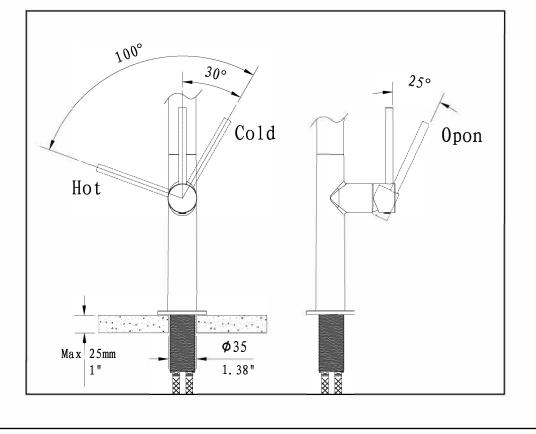


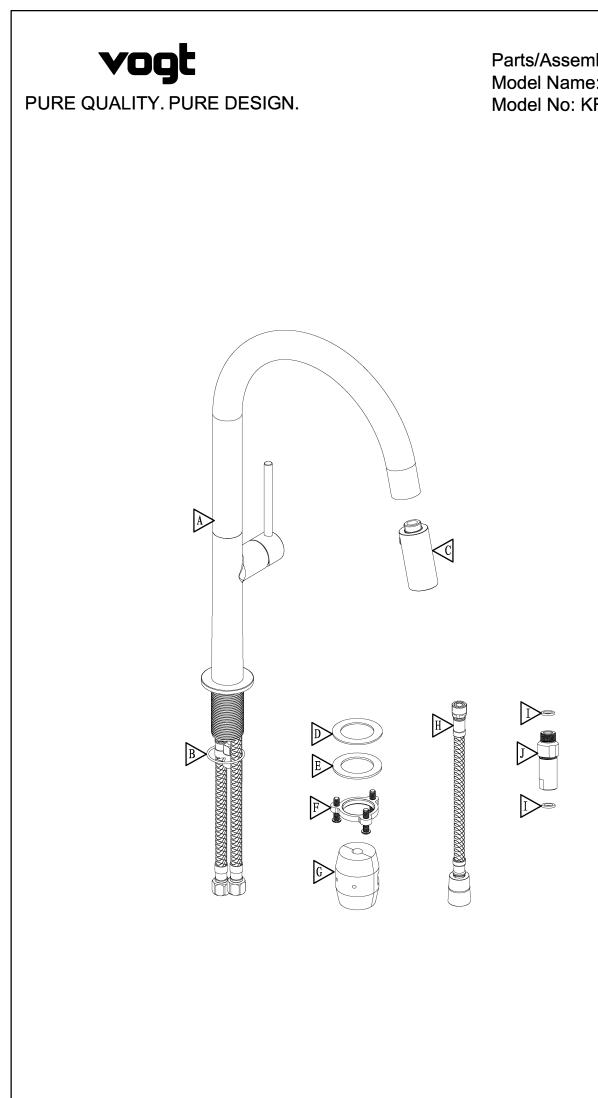


С

D

Waterway diagram:





Parts/Assembly Model Name: DORNBIRN Model No: KF.16DN.0204

